





The MDJ and MDXS professional on-demand grinders bring together all the Nuova Simonelli technological and ergonomic know-how for those coffee shops, chains and restaurants that require a consistent high-quality grind along with simplicity of use and maintenance.




# MDXS

Consistent comfort.



# MD

More performance, less noise.



## Precision and ease-of-use with every dose.

Even more advanced, the MDXS on-demand has a grinding capacity of 1.5 kg per day. It stands out for its dose consistency, quiet operation and ease of use.

MDXS allows you work in total comfort, speeding up the workflow with the new touchscreen display and the portafilter hook.









With its stainless-steel body, MDXS is a solid and long-lasting grinder. Thanks to the micrometric grinding adjustment, along with the 65mm burrs, the grinder guarantees a precise and consistent dose, whilst also reducing waste.

#### **SILENCE**

Silent technology is available in all Nuova Simonelli grinders range. It provides a more pleasant setting for both barista and customers



#### **EASE OF CLEANING**

MDXS is designed for easier and faster cleaning operations and technical assistance. This means maximum reliability and low maintenance costs.

# **TRANSPARENT** BEAN HOPPER (1.6KG) FLAT BURRS (65MM) MDXS (a) (b)

#### Colours



#### MICROMETRIC GRIND ADJUSTMEONT

MDXS enables you to regulate the coffee grain size for perfectly consistent doses.



#### TOUCHSCREEN DISPLAY 2.8"

MDXS comes with a new touchscreen display which is easy to use and to program. **NEW FUNCTIONS**: stop&go, barista, continuous, counters.



#### **NEW NOZZLE**

Made in stainless steel, the new nozzle is easy to remove and to clean for a better user experience.



#### NEW CLUMP CRUSHER

This system eliminates the electrical static effect of the ground coffee, maintaining the continuous flow of coffee and reducing residue. The new clump crusher grants even more dose consistency than the previous MDXS version.



#### **PORTAFILTER HOOK**

The portafilter hook maximises efficiency and simplicity and optimises the barista's workflow.



### More performance, less noise.

MDJ on demand is the high-quality professional grinder. It is the ideal machine for a highly productive establishment that needs to grind up to 3 kg a day.

Even during peak time, **MDJ** provides a precise grind and speeds up the workflow with the new touchscreen display and the portafilter hook.











#### SILENCE

The new system with revised suspension isolates the motor to eliminate unwanted noise, providing a more pleasant setting, wherever you are.

#### **PRECISE GRIND**

The micrometric grinding adjustment regulates grain size with extreme precision using flat 75 mm burrs. The new clump crusher system eliminates the electrical static effect of the ground coffee, maintaining the continuous flow of coffee and reducing residue.

## TOUCHSCREEN DISPLAY

The new touchscreen display is much more user friendly and provides complete control of the machine.

# EASE OF CLEANING

MDJ is designed for easier and faster cleaning and technical assistance. This means maximum reliability and low maintenance costs.

#### Colours







#### MICROMETRIC GRIND ADJUSTMEONT

MDJ enables you to regulate the coffee grain size for perfectly consistent doses.







#### **TOUCHSCREEN DISPLAY 2.8"**

MDJ comes with a new touchscreen display which is easy to use and to program. **NEW FUNCTIONS:** stop&go, barista, continuous, counters.



#### **NEW NOZZLE**

Made in stainless steel, the new nozzle is easy to remove and to clean for a better user experience.



#### **NEW CLUMP CRUSHER**

The new clump crusher grants even more dose consistency than the MDJ previous version.




#### **PORTAFILTER HOOK**


The portafilter hook maximises efficiency and simplicity and optimises the barista's workflow.



#### TWO ENGINE VERSIONS:

low and high speed





#### **Technical sheet**

		MDXS	MDJ low speed	MDJ high speed
Dimensions				
	Width (mm)	212	215	215
	Height (mm)	601	605	605
	Depth (mm)	290	290	290
	Weight (kg)	10	15	15
	Power (W)	350 W (230V) / 400W (115V)	575 W (230V) / 750W (115V)	800 W (230V) / 900 W (115V)
	Bean Hopper Capacity (kg)	1,6	1,6	1,6
Features				
	Grinding regulation	micrometric and manual	micrometric and manual	micrometric and manual
	Engine	fixed speed	fixed speed	fixed speed
	Speed grinding (sec/dose)	2-2,5 g/s	2,5-3 g/s	4 g/s
	Burrs (mm)	65	75	75
	Clump crusher	included	included	included
	Removable nozzle	included	included	included
Electronic Functions				
	Display	2,8" TOUCH	2,8" TOUCH	2,8" TOUCH
	N. programmed doses	2	2	2
	Stop&Go	included	included	included
	Barista Function	included	included	included
	Total counter	included	included	included
	Partial counter	included	included	included



